
Mechanical termination lug with moisture / contaminant block for medium voltage applications

MECHANICAL CONNECTORS





Principle Application:

Termination of stranded and solid 3 & 4 cored shaped conductors.

Connector Reference	Core C.S.A. (mm ²)					
	Stranded		Solid		Stud Size	
	Min	Max	Min	Max	0,20	
HVTM 3/1-2H	16	120	16	95	M12	
HVTM 3/2-2H	16	185	16	150	M12	
HVTM 3/3-2H	16	300	70	240	M16	

The 'HVTM' range of off-set palm mechanical lugs incorporate an integral moisture block and utilises the patented "universal" range taking shear bolts. The connector comes complete with core stripping guides.

Suitable for all cable voltages up to and including 11000 volts.

Secondary Application:

Termination of stranded/solid circular cored conductors.

Connector Reference					
	Stranded		Solid		Stud Size
	Min	Max	Min	Max	
HVTM 3/1-2H	16	120	16	185	M12
HVTM 3/2-2H	16	185	16	300	M12
HVTM 3/3-2H	16	400	70	400	M12

Note: For jointing other core configurations/sizes please contact Sicame Engineering Dept

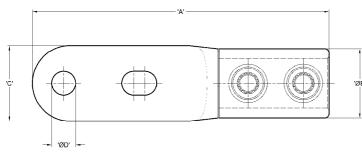


Mechanical termination lug with moisture / contaminant block for medium voltage applications

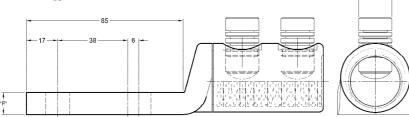
MECHANICAL CONNECTORS

HVTM3/....2H Aluminium Connectors

Physical Dimensions



Connector Reference	Dimensions (mm)						
	'A'	Ø'B'	ŷ	Ø'D'	Ø'E'	·F	
HVTM 3/1-2H	148	28	32	13	M16	8	
HVTM 3/2-2H	152	32	34	13	M18	10	
HVTM 3/3-2H	161	37.5	41	13	M18	12	



Material:

Body: Aluminium Alloy **Screws:** Aluminium/Brass

Test Specification:

Engineering Recommendation C79 / IEC 1238-1 Test report numbers—TTR/280, TTR/281

Fitting instructions:

- 1. Strip insulation from each core equal to the depth of the bore guide + 5mm.
- 2. Thoroughly abrade exposed conductor cores. (See note).
- 3. Align the cores within the yoke.
- 4. Tighten the universal bolts consecutively one turn at a time until all the heads have sheared.

The appropriate tooling is to be used at all times, typical examples shown below.





'JTS/7I' Universal Screw Ratchet Tool (Insulated)

'JTS/16' Universal Screw Socket (17mm A/F)

Note: When jointing copper conductor, wrap the supplied brass gauze around the core prior to installation.

* Conductor cores 10mm² and below should be doubled to achieve the necessary cross sectional area.

Important: Please note that when using the HVTM terminations in joints normally rated in excess of 3.3KV, it is essential that the Jointing System Supplier's instructions for stress relieving and reinsulation techniques are strictly adhered to.



Thorne & Derrick +44 (0) 191 410 4292 www.powerandcables.com